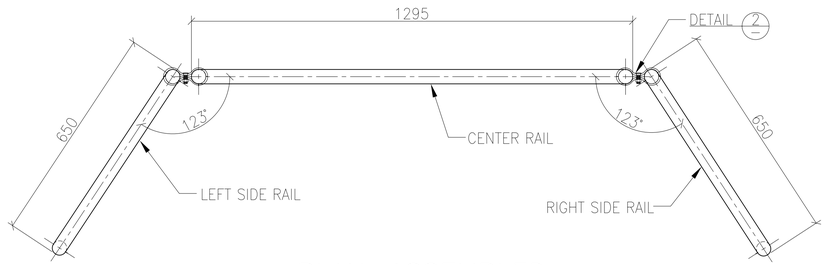

PLAN–ASSEMBLED

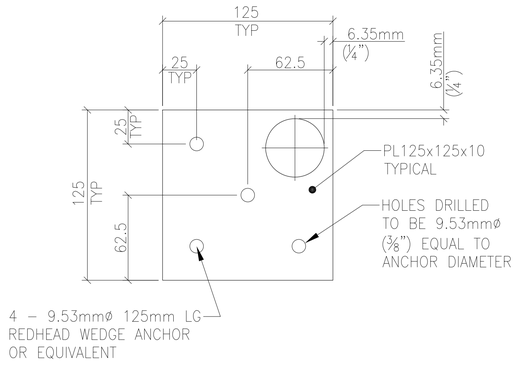

1 ANCHOR PLATE

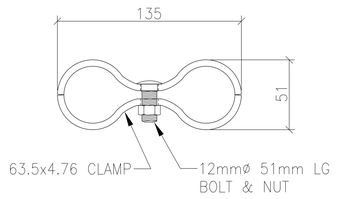

2 SADDLE CLAMP

DETAILS

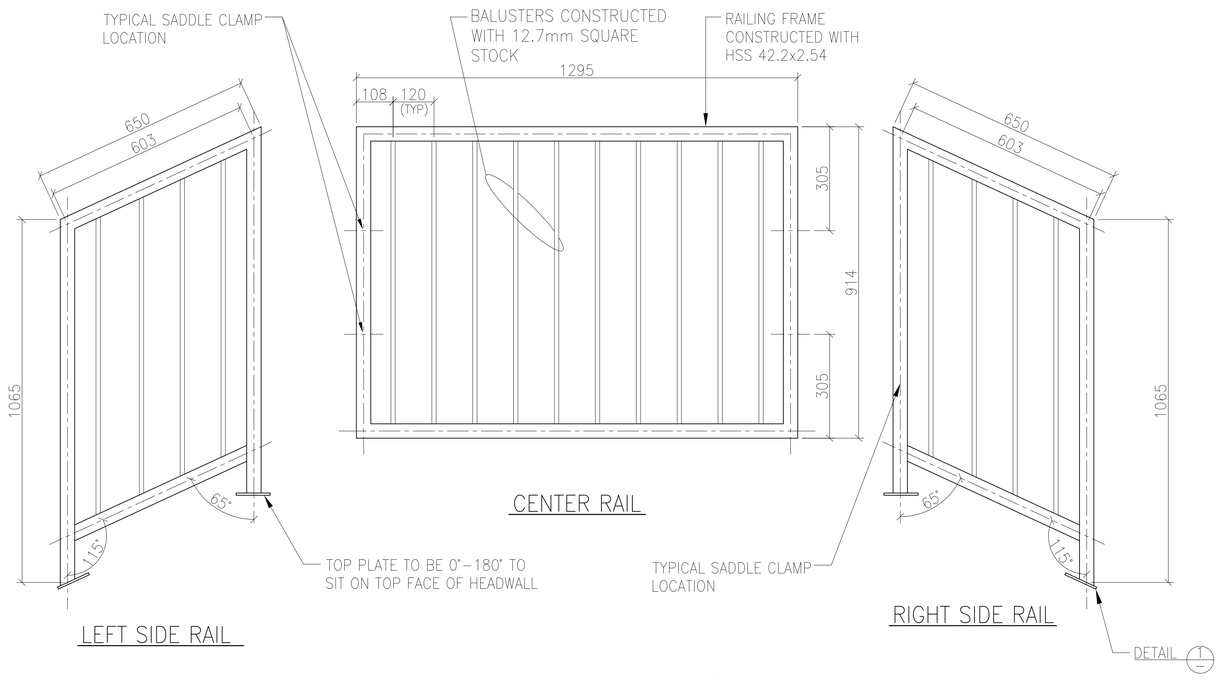

CENTER RAIL

LEFT SIDE RAIL

RIGHT SIDE RAIL

DEVELOPED ELEVATION

CONSTRUCTION NOTES:

1. ALL RAILING STEEL COMPONENTS TO BE GALVANIZED.

2. CUT OR DRILL HOLES IN RAILING FOR GALVANIZING AS REQUIRED.

3. ALL CONNECTIONS TO BE 3mm FILLET WELD.

4. CENTER RAIL SHALL BE ATTACHED TO LEFT AND RIGHT SIDE RAILS WITH SADDLE CLAMPS. (BY CONTRACTOR)

SHAW SUPPLIED ITEMS	
16	9.53ømm (3/8") STEEL WEDGE ANCHORS
4	SADDLE CLAMP SETS c/w BOLT & NUT

NOTES:

REV NO.	REVISION	DATE

SHAW PRECAST SOLUTIONS

DRAWING No.
STD–HWHAND1450

PROJECT TITLE:
STANDARD PRODUCTS

PRODUCT CODE:
HWHAND

DRAWING TITLE:
DRIVEWAY HEADWALL
HANDRAIL FOR:
1450 REGULAR

CONTRACTOR

DATE MAY 2012 | DESIGNED STAFF

DRAWN M.CAMERON | CHECKED STAFF

SHEET 1 OF 1